THE INDUSTRIAL COMMISSION OF ARIZONA

2016 ANNUAL REPORT

June 7, 2017



Dale L. Schultz Chairman

Joseph M. Hennelly, Jr. Vice Chair

Scott P. LeMarr Commissioner

Robin S. Orchard Commissioner

James Ashley, Director



"The Spirit of Arizona," Mural Painting by Robert T. McCall © 1987 Industrial Commission of Arizona as Trustee for the Special Fund

TABLE OF CONTENTS

I.	His	History of the Industrial Commission				
II.	Coı	mmission Duties and Responsibilities	2			
III.	Sta	State of Programs				
	A.	Occupational Safety and Health	3			
		1. Compliance	3			
		2. Consultation & Training	6			
		3. Boilers & Elevators	9			
		4. Occupational Injury, Illness & Fatal Statistics	11			
	B.	Payment of Wages	13			
		1. Resolution of Wage Disputes	13			
		2. Minimum Wage Law Enforcement	14			
	C.	Arizona Workers' Compensation	15			
		1. Claims Statistics	15			
		2. Rates, Premiums and Losses	18			
		3. Injury & Illness Incident Rates	20			
		4. Special Fund Activity	24			
		5. Adjudication of Disputes	27			
		6. Compliance with Workers' Compensation Insurance Laws	30			
	D.	Youth Employment	32			
	E.	Licensed & Regulated Agencies	33			
IV.	Sta	te of the Commission	35			
Appen	dix A:	Arizona Occupational Injuries & Illnesses	36			
Appen	dix B:	Bureau of Labor Statistics Census of Fatal Occupational Injuries	42.			



HISTORY OF THE INDUSTRIAL COMMISSION

The Industrial Commission of Arizona ("ICA" or "Commission") was created in 1925 as a result of legislation implementing the constitutional provisions establishing a workers' compensation system.

From 1925 to 1969, the workers' compensation system consisted of the State Compensation Fund, which was then a part of the Industrial Commission, and self-insured employers which generally were the mining and the railroad companies. In 1969 the workers' compensation system was reorganized and expanded to include private insurance companies. The State Compensation Fund was split off from the Industrial Commission and established as a separate agency responsible for providing workers' compensation coverage. The Industrial Commission retained its responsibility as the file of record and its authority over the processing of workers' compensation claims. Since that time, the role of the Industrial Commission has been expanded to cover other labor related issues such as occupational safety and health, youth employment laws, resolution of wage related disputes, minimum wage, vocational rehabilitation, and workers' compensation coverage for claimants of uninsured employers, insolvent insurance carriers and self-insured employers.

The policy setting body for the ICA is a five-member Commission whose members are appointed by the Governor and confirmed by the Senate to staggered five years terms. As a non-general fund agency, the Industrial Commission's Administrative Fund is funded by an annual assessment on workers' compensation premiums that cannot exceed 3%. The Commission performs its statutory duties and responsibilities through the seven major Divisions that are described in this document.

Commission Duties and Responsibilities

The Commission is responsible for administering and enforcing laws and regulations that relate to the protection of life, health, safety and welfare of employees within the State. These laws are found in Title 23 of the Arizona Revised Statutes.

A five-member Commission is responsible for determining the policy of the Industrial Commission of Arizona. Each Commissioner is appointed by the Governor to a five-year staggered term.

In addition to establishing the policy of the Commission, the Commissioners also perform a variety of other functions which include:

- Approving the issuance of occupational safety and health citations with penalties in excess of \$2,500;
- Approving the issuance of cease and desist orders and penalties for youth employment law violations;
- Promulgating agency rules;
- Authorizing and approving renewal of the self-insurance authority for individual employers and workers' compensation pools;
- Reviewing the Arizona Workers' Compensation Physicians' and Pharmaceutical Fee Schedule on an annual basis;
- Approving penalties for employers who fail to provide workers' compensation insurance for their employees;
- Acting on requests from injured workers to commute their permanent monthly workers' compensation awards to lump sum amounts;
- Acting on occupational safety and health discrimination complaints, and;
- Establishing the annual assessment rates on workers' compensation premiums to fund the Administrative Fund and Special Fund.

Commission meetings, except for Executive Sessions, are open to the public and subject to the open meeting laws. The time and location of each meeting are published in the agenda for that meeting. Agendas are published at least 24 hours in advance of each meeting and are available for download on the Industrial Commission of Arizona website at http://www.azica.gov/. Minutes are kept of each meeting and are also available for download on this web site or by contacting the Commission Secretary at (602) 542-4411.

^{*} All charts and graphs contained within the Industrial Commission of Arizona's Annual Report are based on a state fiscal year, unless otherwise notated.

STATE OF PROGRAMS

A. OCCUPATIONAL SAFETY AND HEALTH

In 1974, Arizona's State Occupational Safety and Health plan was given initial plan approval from the U.S. Department of Labor's Occupational Safety and Health Administration ("Federal OSHA"), and the Arizona Division of Occupational Safety and Health ("ADOSH") was designated as the State entity responsible for administering the State plan. Arizona's plan was granted final approval and concurrent Federal enforcement authority was relinquished under section 18(E) of the Federal Act effective June 20, 1985.

Governor Jack Williams asserted Arizona's right under the Federal Occupational Safety and Health Act to retain jurisdiction over occupational safety and health issues within our state, excluding mining operations, Indian reservations and federal employees. This jurisdiction encompasses approximately 3.0 million employees working in 144,000 public and private establishments. In accordance with the Federal Occupational Safety and Health Act, the Arizona Division of Occupational Safety and Health ("ADOSH") operates under an approved plan with the U.S. Department of Labor. In 1985, the U.S. Department of Labor designated ADOSH as being one of 27 states and territories that have programs that are "as effective" as Federal OSHA. ADOSH focuses its efforts in four specific areas: compliance, consultation, elevators and boilers.

1. Compliance

ADOSH's compliance sections focus on conducting unannounced inspections of workplaces throughout Arizona to determine whether employers are complying with the Occupational Safety and Health Act and standards.

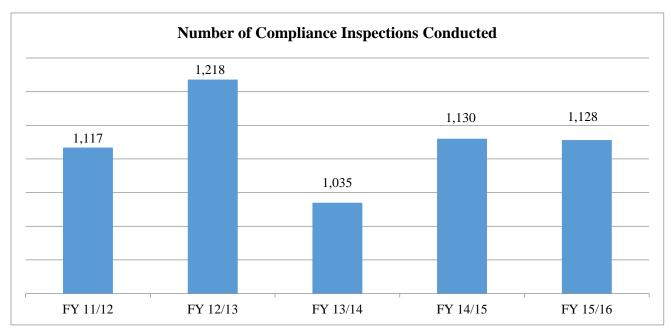
Inspections may be the result of (1) a work-related accident, (2) a complaint, (3) a referral, (4) a planned or targeted effort, or (5) a follow-up to ensure previously cited serious, repeat or willful violations have been corrected.

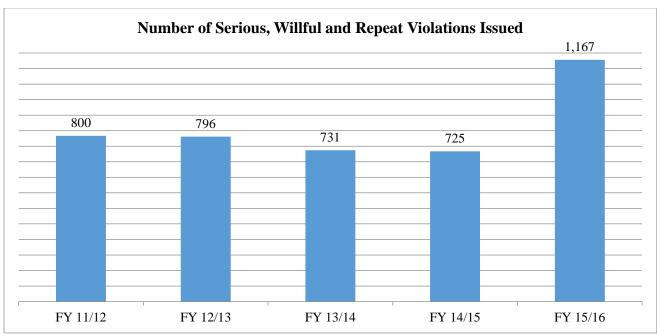
Inspections involving work-related accidents are generally serious in nature, involving multiple injuries, or a fatality. A complaint inspection is generally the result of a serious safety/health allegation or an employer's failure to respond to a written inquiry from ADOSH. A referral generally comes from another government source such as the Department of Economic Security's Farm Worker Outreach Program, Department of Health Services, or police and fire departments. Planned or targeted inspections are directed at employers in high-hazard industries or who have a large number of workers' compensation claims, or higher than average injury and illness rates.

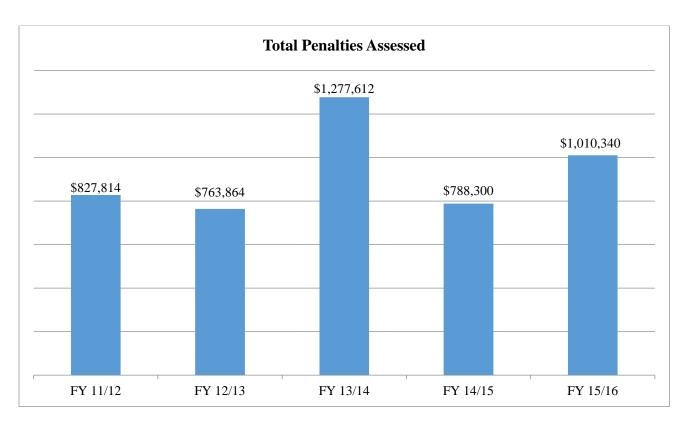
ADOSH is the only state or federal OSHA program in the country which has an independent body (the Commission) separate from the OSHA program that reviews the appropriateness of ADOSH'S proposed citations and either approves, modifies or disapproves their issuance.

At a public meeting before the Commissioners, a representative from ADOSH presents a prima facie case to the Commissioners as to why a citation should be issued. The Commission, as a body, reviews the proposal and either approves, modifies, or disapproves the proposed citations based upon the facts presented. Current Commission policy is to review all cases where there are citations with penalties totaling more than \$2,500.00. Penalties totaling \$2,500.00 or less are approved by the ADOSH Director. All penalties assessed and collected go directly to the State General Fund.

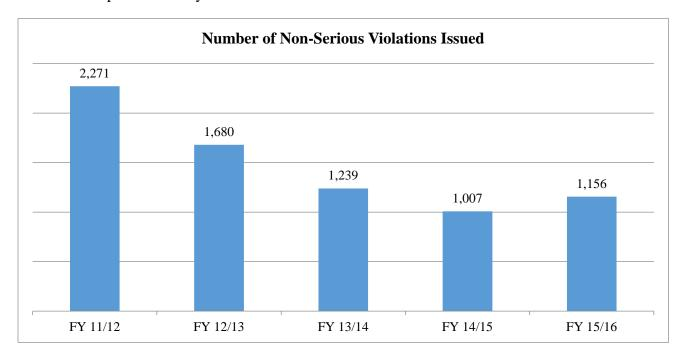
The following represent statistics related to citations issued by ADOSH during the applicable state fiscal year.

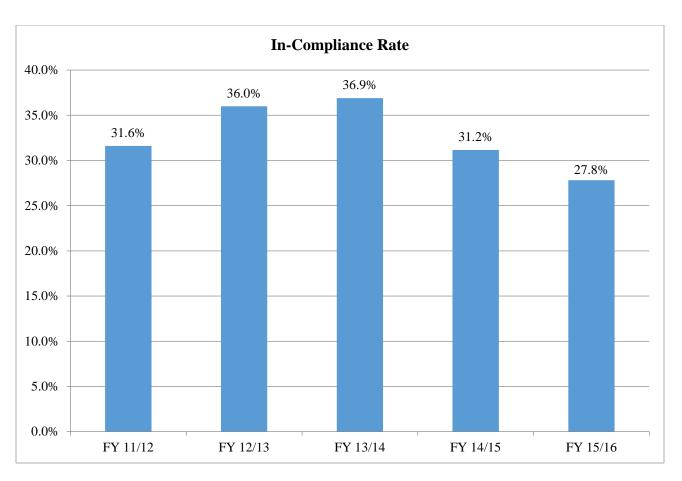






It is important to remember, not all violations noted in inspections result in penalties. In fact, the majority of violations are "other than serious" and carry no penalty. In addition, for a significant number of inspections ADOSH finds no violations and determines the employer is "in compliance" with the Arizona Occupational Safety and Health Act.





2. Consultation and Training

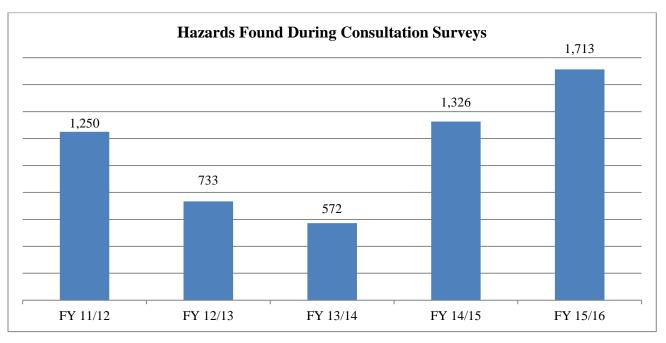
ADOSH's consultation activities consist of providing free consultation assistance to employers who are requesting assistance in coming into compliance with existing occupational safety and health standards. At the request of an employer, a consultation evaluation may involve an individual operation or an entire workplace. No citations or penalties are issued to employers utilizing consultation services as long as the employer corrects the apparent hazards which are noted as written recommendations in a letter to the employer.

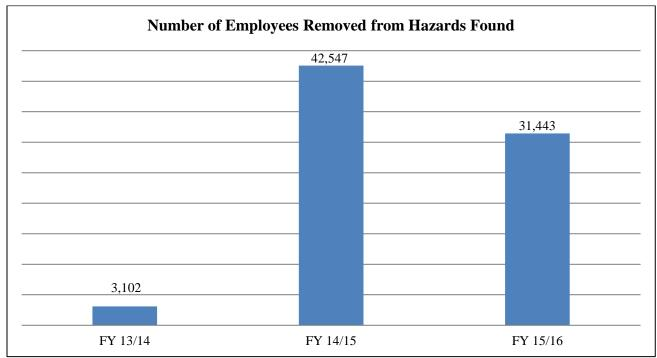
The consultation department also oversees key outreach and partnership programs which help strengthen public and private entity's understanding of ADOSH's mission and vision. The programs include the Voluntary Protection Program, the Safety and Health Achievement Recognition Program, Partnerships and Alliances. Employers who have chosen to partner with ADOSH have seen injury and illnesses reduced dramatically below their industry average. Therefore, the employer helps to improve workplace safety for all employees. Employers who want to work to improve their workplace or industry may contact the program manager to gain more information on the programs.

An example of a Partnership is the Public Entity Partnership Program. The program was created and designed to help cities, counties and State government entities with their safety and health management systems. Quarterly visits by the Consultation Department consultants and enhanced

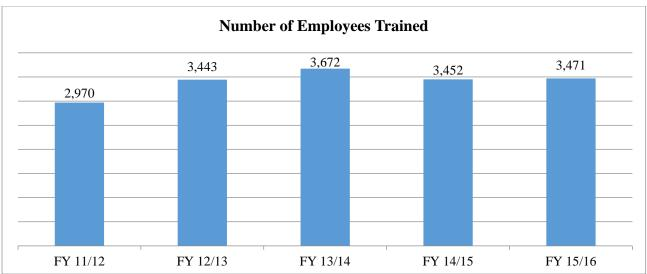
training is offered at no cost to any participant. Together ADOSH and the public entity learn about positive ways to implement best practices and simple solutions for safety in the workplace where the outcome reduces the chances for an injury or illness by an employee.

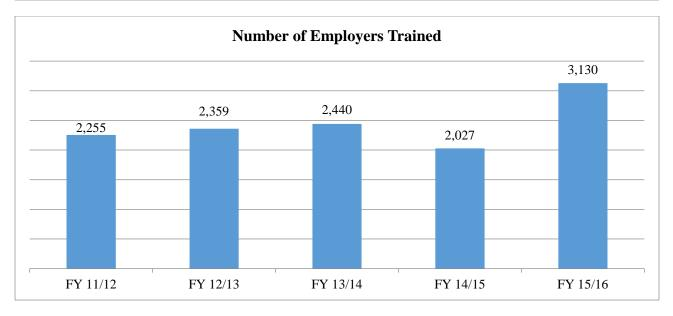
Free training programs are also provided by ADOSH to business organizations, employee organizations, and individual employers upon request. The following represent statistics related to consultation services provided by ADOSH during the applicable state fiscal year.





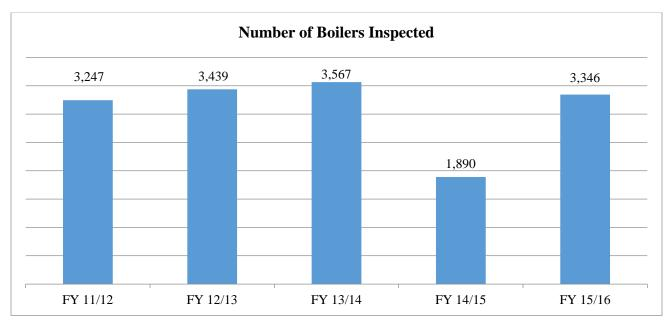


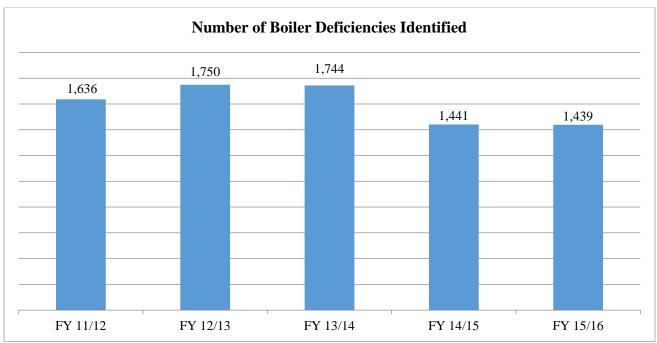


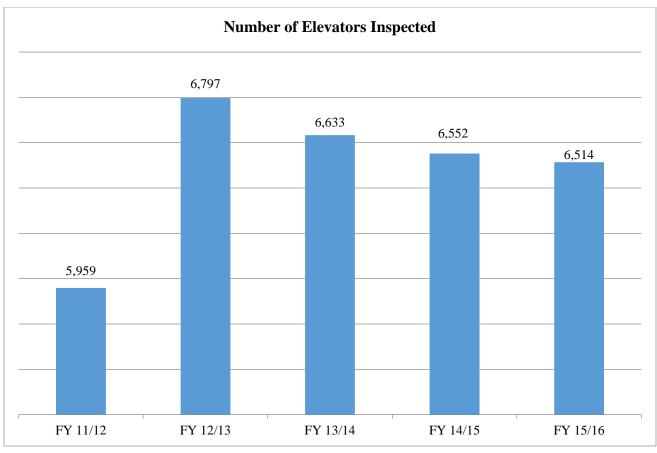


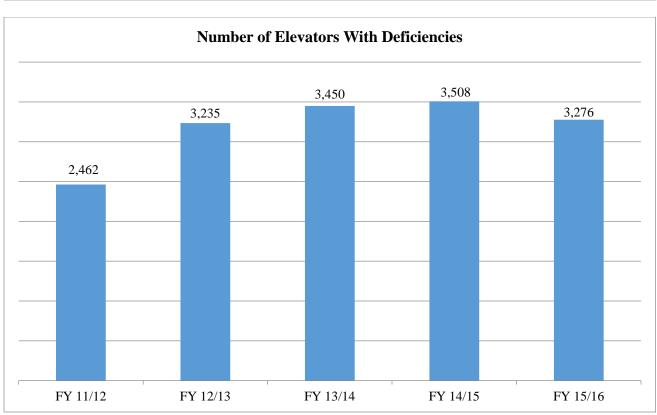
3. Boilers and Elevators

Unlike the Arizona Occupational Safety and Health Act, the Boiler and Elevator programs are equipment oriented, and not based upon employee exposure. As a result, cease and desist orders are utilized without monetary penalties. Once violations are corrected, certificates of operation are issued allowing the employer to utilize the boiler, elevator or escalator. In the boiler and elevator statutes, political subdivisions are allowed to retain jurisdiction if they provide a comparable program. The City of Phoenix has retained jurisdiction over elevators within its boundaries. No other political subdivision has retained jurisdiction for boilers or elevators.









4. Occupational Injury, Illness & Fatal Statistics

The Research and Statistics' Division of the Industrial Commission of Arizona, in cooperation with the U.S. Department of Labor, Bureau of Labor Statistics ("BLS"), annually conducts the Census of Fatal Occupational Injuries ("CFOI") and Survey of Occupational Injuries and Illnesses ("SOII"). The CFOI covers all fatal injuries determined to be work-related according to the CFOI criteria, regardless of industry or regulatory coverage of the establishment. Each fatality must be substantiated by at least two independent sources, which include death certificates, workers' compensation reports, newspaper articles or medical examiners' reports.

The Survey of Occupational Injuries and Illnesses is sent out to a sample of employers throughout Arizona from selected industries. Employers are requested to provide work-related injury and illness information from the OSHA Forms 300 and 300A. In cases involving a more severe injury, additional detailed information will be requested for that particular injury or illness.

States are responsible for data collection, follow-up, and coding for both the Census of Fatal Occupational Injuries and Survey of Occupational Injuries and Illnesses. The survey also requires employers to report the annual average number of employees and total hours worked for all employees. This information is used by the Bureau of Labor Statistics to produce incidence rates at the State and National level.

In addition to the foregoing, the Research and Statistics Division also collects data from the Industrial Commission Supplemental Database System ("SDS") of Arizona workers' compensation claims to identify lost workday claims by major industry, nature of injury, body part injured, event or exposure, source of injury, and occupation.

In September 2010, the Bureau of Labor Statistics completed a major revision to the Occupational Injury and Illness Classification System ("OIICS"). The revised OIICS structure ("OIICS 2.01") was used beginning with reference year 2011 for both the Census of Fatal Occupational Injuries ("CFOI") and the Survey of Occupational Injuries and Illnesses ("SOII") programs. Because of the extensive revisions, data for the OIICS case characteristics for reference year 2011 represent a break in series with data for prior years. More information on OIICS can be found at www.bls.gov/iif/oshoiics.htm. As a result of the break in series, new survey ID's have been created for the public IIF databases (www.bls.gov/iif/data.htm) for CFOI and SOII.

The Standard Occupational Classification ("SOC") system is used to classify occupations for both CFOI and SOII. Beginning with reference year 2011, a revised version of the SOC system will be used to classify occupations. While the changes to the new structure ("SOC 2010") were not extensive, comparisons of SOC 2000 and SOC 2010 occupations should be made with caution. More information on the 2010 SOC, including an overview of new items in SOC 2010, can be found here: www.bls.gov/soc/home.htm.

The North American Industry Classification System ("NAICS") is used to classify industry for both CFOI and SOII. For reference year 2014, the CFOI and SOII programs has added a revised industry classification system, NAICS 2012, which will represent a break in series. More information on NAICS can be found here: www.bls.gov/bls/naics.htm.

For more information on the different coding structures used and the years to which they apply, please see the BLS Handbook of Methods at http://www.bls.gov/opub/hom/pdf/homch9.pdf.

The information obtained from either the CFOI, SOII, or the Commission's SDS database can be used to identify hazardous industries, occupations, and activities. It also can assist in the development of safer workplaces and in the prevention of injuries. The injury and illness rates calculated based on the most recent surveys are found on pages 19-22. Fatality statistics are found in Appendix B.

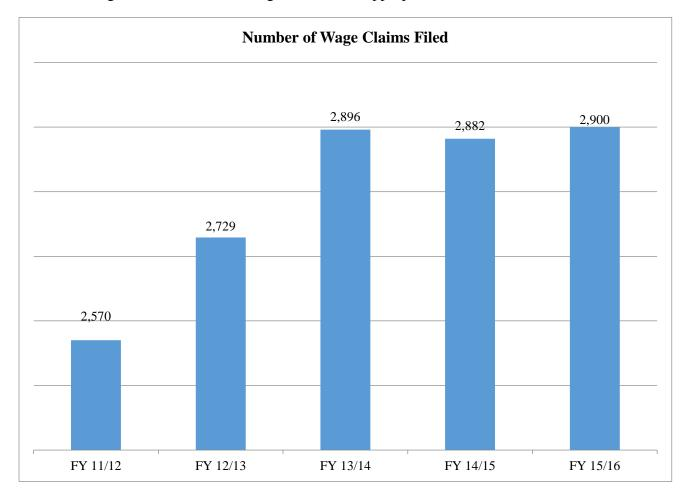
Appendix A includes the revised OIICS, SOC, and NAICS codes that have been implemented in the Commission's SDS database. Appendix B reflects the revised OIICS, SOC, and NAICS codes that have been implemented for the fatal statistics beginning in 2011.

B. PAYMENT OF WAGES

The Arizona Labor Department ("Department") is responsible for the enforcement of Arizona's payment of wages and minimum wage law. See A.R.S. §23-350 *et seq.* and 23-363 *et seq.* Information related to these areas is set forth below.

1. Resolution of Wage Disputes

When wages owed to an employee are no more than \$5,000 and the accrual of those unpaid wages do not exceed one year, an employee may file a wage claim with the Department. Upon receipt of a claim, the Department will notify the employer of the claim and investigate the allegations. The Department will provide a written determination which can be appealed to the Superior Court. An employer who does not comply with a Final Order within ten days after the order becomes final is liable to pay the employee treble the amount of the unpaid wages found to be owed. While every effort is made to resolve the dispute, in some cases there is insufficient information to make a determination. In those cases, a claimant has the right to file a civil action in Justice or Small Claims Court. A claimant also has the right to file their initial wage claim in the appropriate Court.



2. Minimum Wage Law Enforcement

Arizona employers are required to pay employees no less than the minimum wage. Any person may file an administrative complaint with the Department if they are not receiving the state minimum wage or have been retaliated against for asserting any claim or right under the Arizona Minimum Wage Act ("MW Act"). Upon receipt of an alleged violation, the Department will notify the concerned employer and investigate the allegations. Civil penalties may be assessed for violations of the MW Act. Upon determination that wages or penalties are due and unpaid to the employee, the Department may obtain judgment and execution, garnishment, attachments, or other remedies for collection. The Department will provide a written determination, which can be appealed to the Administrative Law Judge Division of the Commission. The Department may mediate and conciliate any dispute between the parties. Additional information regarding the Arizona Minimum Wage and the minimum wage in effect for the current year may be found at the Commission's website at http://www.azica.gov/.



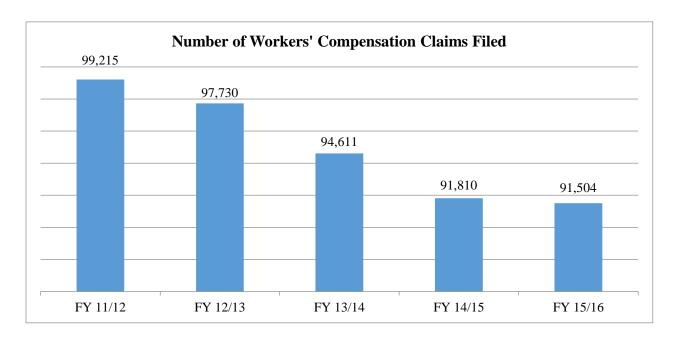
C. ARIZONA WORKERS' COMPENSATION

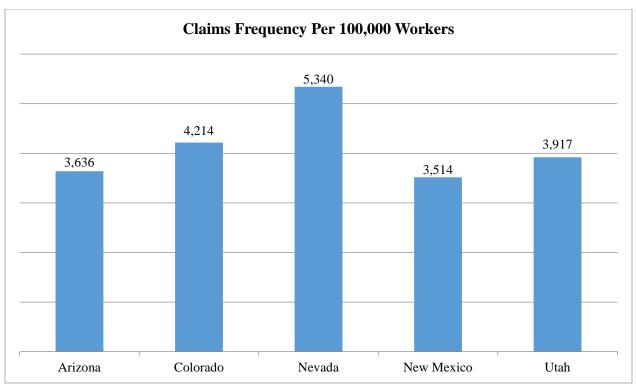
Since 1925, the Industrial Commission of Arizona has been the file of record for all Arizona workers' compensation claims. To date, the Commission maintains records for over 6 million workers' compensation claims files, which translates to over 40 million documents being stored on the Commission's imaging system and up to 6,000 documents being processed per day.

Through its Claims Division, the Commission is actively involved in the processing of Arizona workers' compensation claims to ensure insurance carriers, third party processing agents, and self-insured employers ("payers") are processing workers' compensation claims in accordance with Arizona law. This includes notifying the appropriate payer of any claim received by the Claims Division from an attending physician or injured worker. This notification is done so the payer can appropriately process the claim. The "active involvement" of the Claims Division also includes the making of determinations in an individual workers' compensation claim. Numbering in the thousands per year, these determinations can include a variety of issues such as the setting of a worker's average monthly wage, establishment of unscheduled permanent disability awards, awards for facial scarring and loss of teeth, processing requests to leave the state, requests to change physicians, and allegations of bad faith.

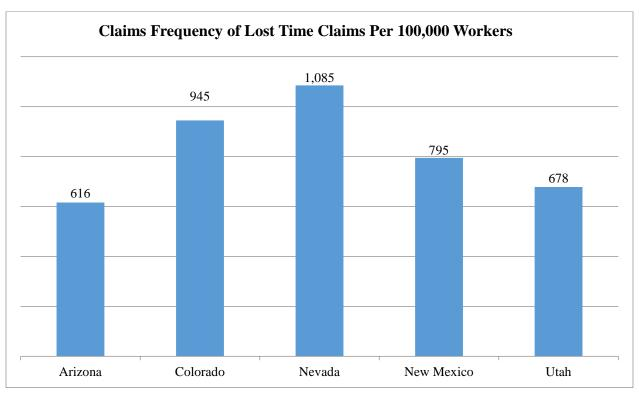
Through its Ombudsman's Office and other Claims Division staff, the Commission answers approximately 150,000 telephone/web inquiries per year. Though not providing legal advice, the Ombudsman's Office is available to provide assistance to claimants to ensure they understand the Arizona workers' compensation system and process.

1. Claims Statistics

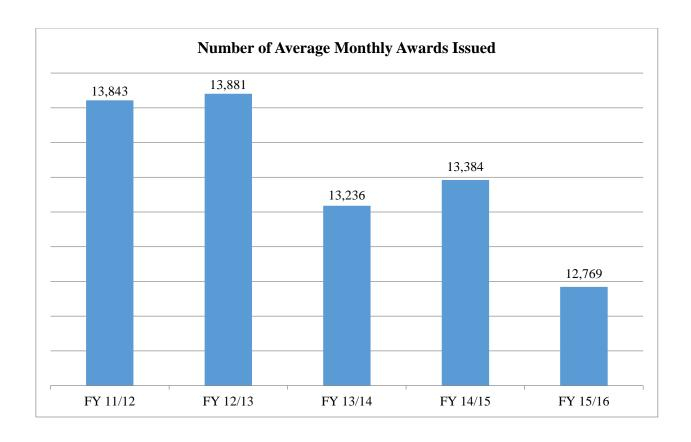


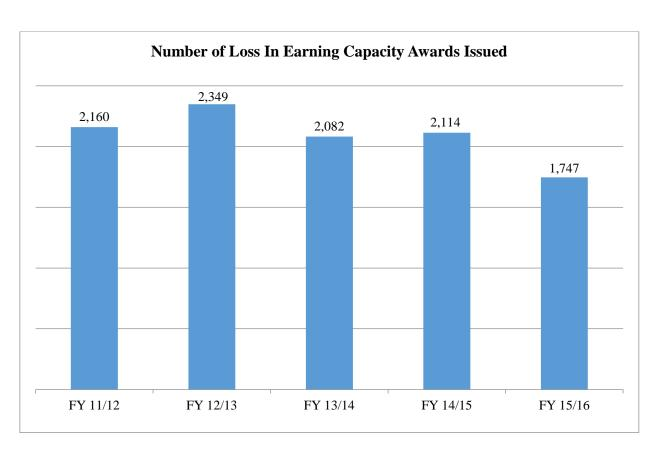


Source: National Council on Compensation Insurance, Statistical Plan data for policies ending in 2016.



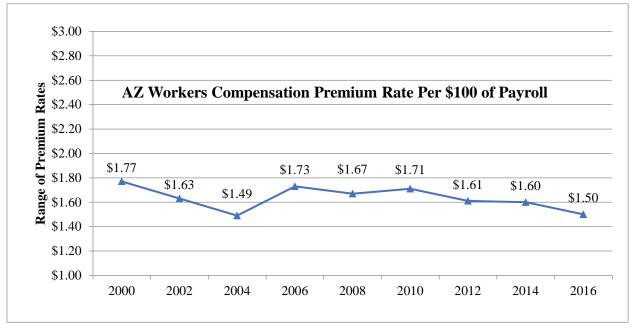
Source: National Council on Compensation Insurance, Statistical Plan data for policies ending in 2016.



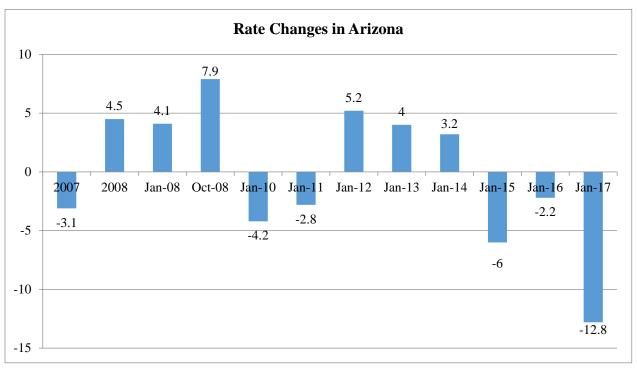


2. Rates, Premiums, and Losses

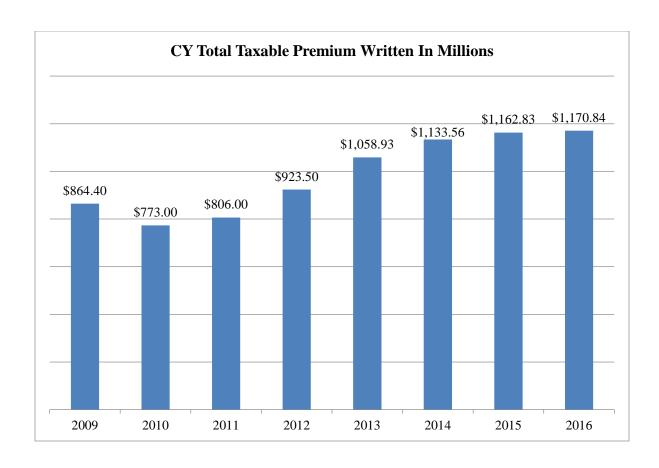
- Arizona Premium Rate Index per \$100 of Payroll: \$1.50 (eff. 1/01/2016)
- 2016 Ranking: 38 (15th lowest out of 51 jurisdictions)
- Percent of National Median (\$1.84): 82%

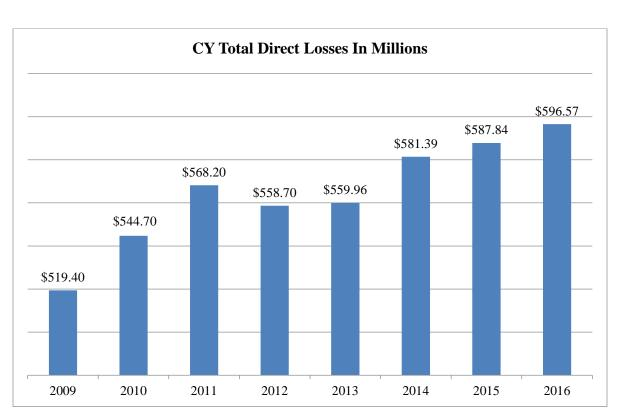


Source: Oregon Workers' Compensation Premium Rate Ranking Summary Reports, Oregon Department of Consumer & Business.



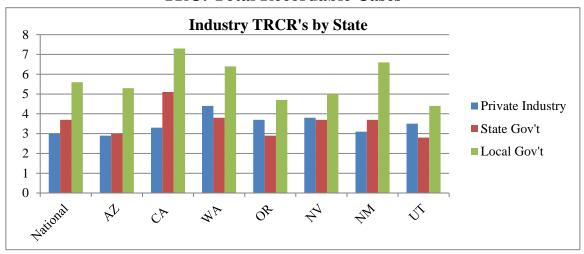
Arizona's voluntary cumulative rate level change since October 2000: -14.0%

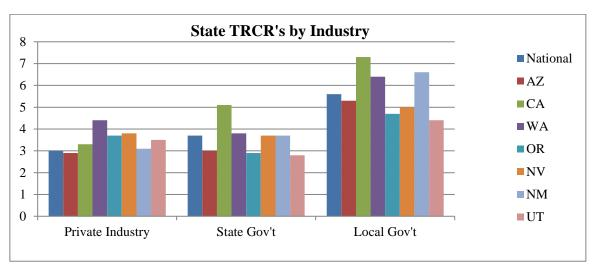




3. Bureau of Labor Statistics Survey of Occupational Injury and Illness Incident Rates *

TRC: Total Recordable Cases **

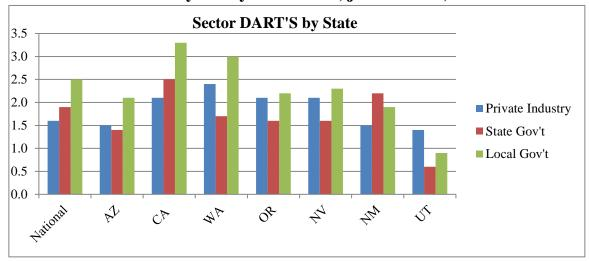


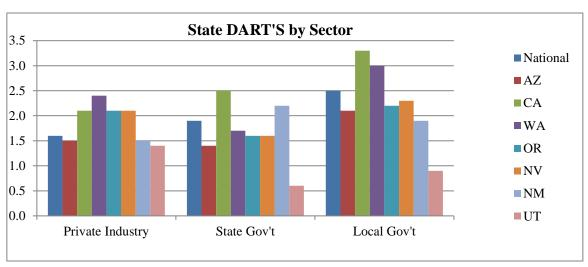


	Private Industry	State Gov't	Local Gov't
National	3.0	3.7	5.6
AZ	2.9	3.0	5.3
CA	3.3	5.1	7.3
WA	4.4	3.8	6.4
OR	3.7	2.9	4.7
NV	3.8	3.7	5.0
NM	3.1	3.7	6.6
UT	3.5	2.8	4.4

Bureau of Labor Statistics Survey of Occupational Injury and Illness Incident Rates *

DART: Cases with days away from work, job transfer, or restriction **

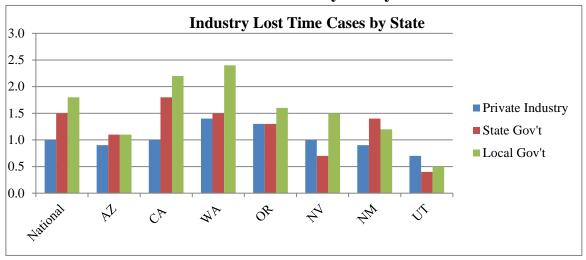


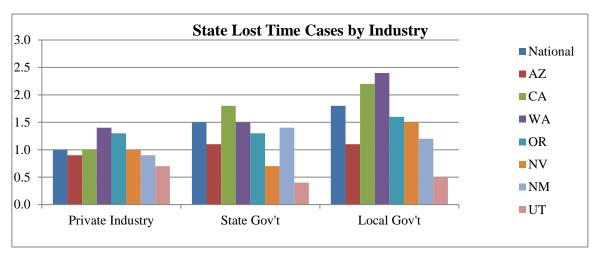


	Private Industry	State Gov't	Local Gov't
National	1.6	1.9	2.5
AZ	1.5	1.4	2.1
CA	2.1	2.5	3.3
WA	2.4	1.7	3.0
OR	2.1	1.6	2.2
NV	2.1	1.6	2.3
NM	1.5	2.2	1.9
UT	1.4	0.6	0.9

Bureau of Labor Statistics Survey of Occupational Injury and Illness Incident Rates *

Lost Time Rate: Cases with days away from work **



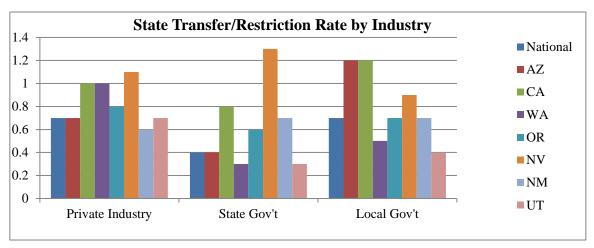


	Private Industry	State Gov't	Local Gov't
National	1.0	1.5	1.8
AZ	0.9	1.1	1.1
CA	1.0	1.8	2.2
WA	1.4	1.5	2.4
OR	1.3	1.3	1.6
NV	1.0	0.7	1.5
NM	0.9	1.4	1.2
UT	0.7	0.4	0.5

Bureau of Labor Statistics Survey of Occupational Injury and Illness Incident Rates *

Restricted Rate: Cases with transfer or restriction **





	Private Industry	State Gov't	Local Gov't
National	0.7	0.4	0.8
AZ	0.6	0.3	1.0
CA	1.0	0.8	1.2
WA	1.0	0.2	0.6
OR	0.8	0.4	0.6
NV	1.1	0.9	0.8
NM	0.5	0.8	0.7
UT	0.7	0.2	0.3

^{*} Source: Incident Rates from Table 6, Nonfatal Occupational Injuries and Illnesses by Industry, 2015, Bureau of Labor Statistics.

^{**} TRCR, DART, Lost Time, and Restricted Rates - Rates per 100 Employees.

4. Special Fund Activity

Serving as the "safety net" for the Arizona Workers' compensation system, the Special Fund is a "trust fund" that was legislatively created in 1969 for the express purpose of providing workers' compensation benefits in the following areas:

- Providing benefits for uninsured claimants
- Continuing workers' compensation benefits for claimants of insolvent carriers (prior to July 1, 2015-see note below*) and bankrupt and defunct self-insured employers under A.R.S. §23-966
- Partial coverage of workers' compensation benefits for second injury claims (apportionment)
- Vocational rehabilitation benefits
- Continuing medical benefits for pre 1973 workers' compensation claims

The Special Fund consists of monies from Special Fund assessments, property and securities acquired by the use of monies in the Fund, interest earned on monies in the Fund, and other monies derived from the sale, use or lease of property belonging to the Fund. Effective August 12, 2005, unexpended Administrative Fund revenue surplus may be transferred to the Special Fund when the Special Fund is not actuarially sound. The financial integrity of the Special Fund is overseen by a legislatively created Investment Committee that was established in 1984 under A.R.S. §23-1065.

*During fiscal year 2014, the Arizona Legislature passed Senate Bill 1181 which transferred all insolvent workers' compensation insurance carrier administration and related liabilities from the Special Fund to the Arizona Property and Casualty Guaranty Fund managed by the Department of Insurance effective July 1, 2015. Additionally, as part of the transfer, the Commission was required to transfer \$222,848,153 from the Special Fund to the Guaranty Fund Workers' Compensation Account no later than 30 days prior to July 1, 2015. The Commission completed the transfer of funds as required.

a. Special Fund Assessment Rate and Revenue

- The maximum assessment rate allowed under the applicable statutes is 1.5%. Currently set at less than the maximum, the assessment rate for the Special Fund is 0.00% for calendar year 2016 and 0.00% for 2017. This rate includes the 0.00% assessment authorized under A.R.S. §23-1065(A) and 0.00% assessment authorized under A.R.S. §23-1065(F). Revenue generated for CY 2016: \$0.00.
- Historical Perspective of Special Fund Rates:

1993 to 2003: zero
2005 to 2007: 2.50%
2008 and 2009: 1.50%
2010 to 2012: 2.55%
2013: 2.25%
2014: 1.75%
2015: 0.75%

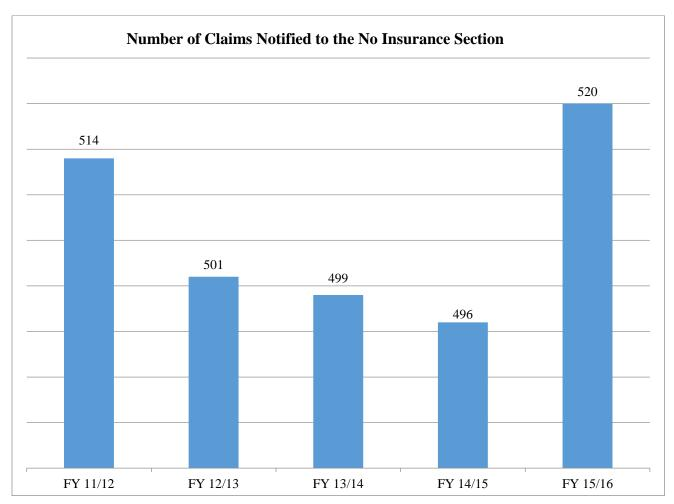
2016: 0.00% 2017: 0.00%

b. Special Fund Actuarial Picture

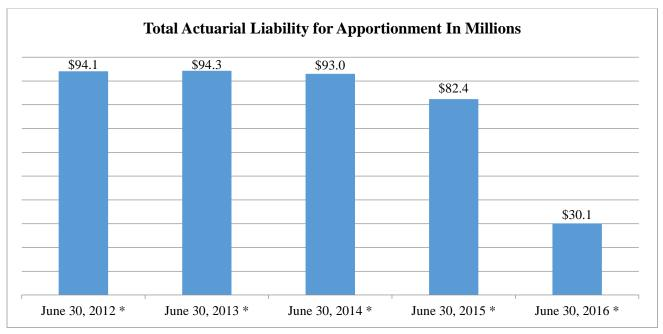
- Total liabilities estimated as of 6-30-16: \$262.8 million (an increase of \$12.4 million from prior year)
- Special Fund total assets as of 6-30-16: \$325.1 million (a decrease of \$6.5 million from prior year)
- Actuarial surplus estimated as \$62.3 million with an 80% confidence level (a decrease of \$18.9 million from the prior year)

c. Processing of No Insurance Claims

The Special Fund is responsible for providing workers' compensation benefits to injured workers whose employers have violated the law by not providing workers' compensation insurance. These workers' compensation claims are called "no insurance claims."



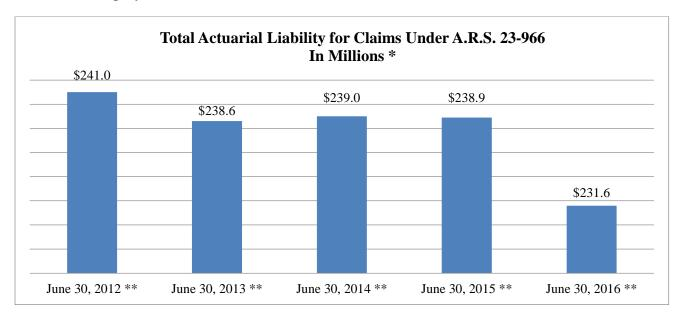
d. Liability for Apportionment Under A.R.S. 23-1065(F)



^{*} Reported at an 80% confidence level.

e. Processing of Insolvency/Bankrupt Claims Under A.R.S. §23-966

The Special Fund is responsible for continuing workers' compensation benefits for claimants insured by bankrupt self-insured employers. The estimated reserves, in thousands, as of June 30, 2016, was \$6,271 thousand. The Special Fund remains liable for the administration and payment of the bankrupt self-insured employer claims.

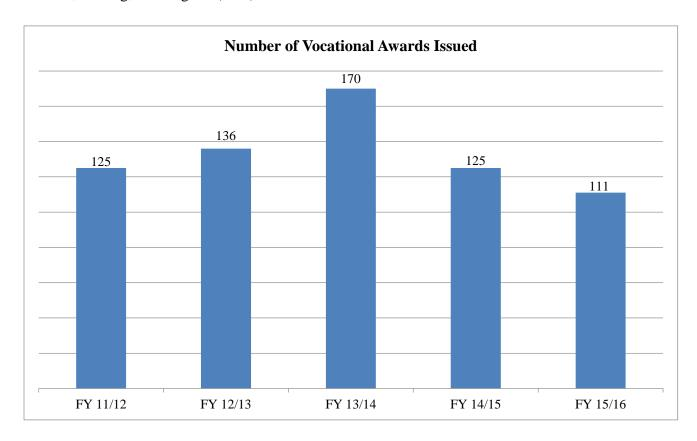


^{*} Includes reimbursement owed for that current fiscal year under A.R.S. §23-966.

^{**} Information updated from prior Annual Reports.

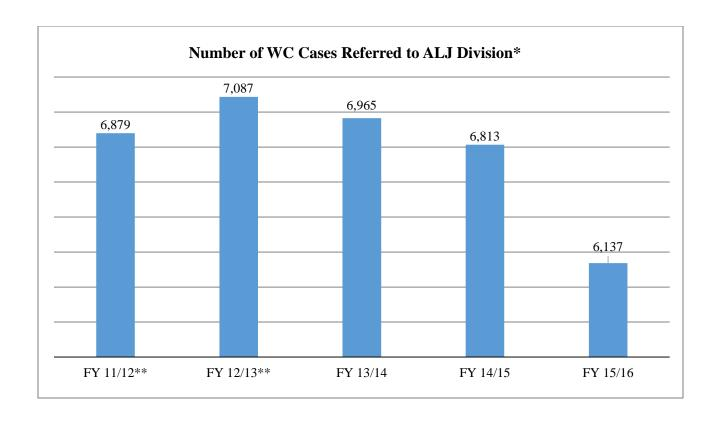
f. Vocational Rehabilitation

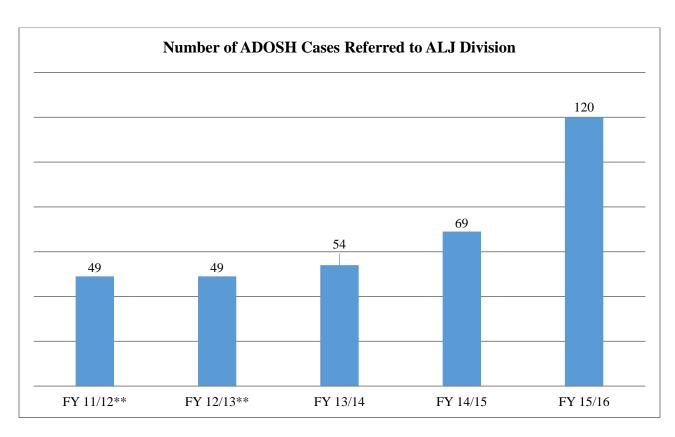
If certain criteria are met, a workers' compensation claimant may be eligible for vocational rehabilitation benefits. This rehabilitation program is focused on providing vocational retraining that will result in meaningful employment. This training may include a variety of college courses to supplement prior education and on the job training where the Special Fund will pay 50% of the salary during training (as long as there is a commitment to hire the trainee). Examples of past vocational programs provided include bilingual tractor-trailer operator, equine instructor, forensics, mortuary science, computer-aided drafting, and pharmacy technician. For those that are eligible for vocational rehabilitation, but are lacking skills to enter a program, the Special Fund offers foundational training in math, reading, and English (ESL).

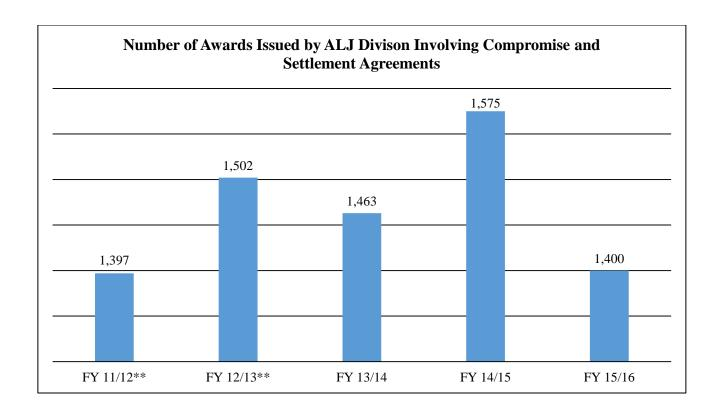


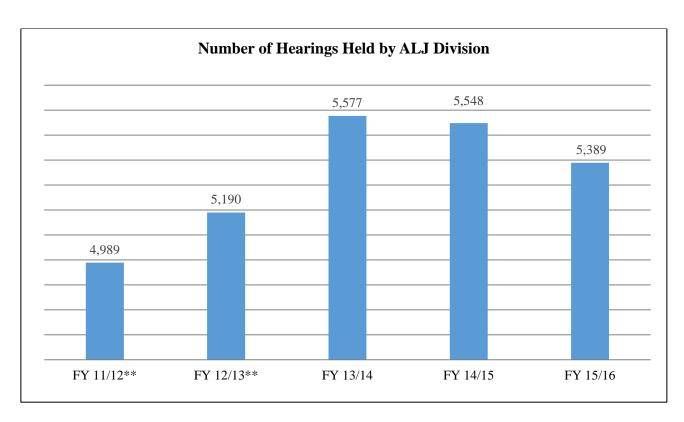
5. Adjudication of Disputes

The ALJ Division is the administrative tribunal of the Industrial Commission. Its mission is to resolve all disputes coming before it efficiently and equitably. The ALJ Division has jurisdiction over disputes that arise under the Arizona Workers' Compensation Act, the Occupational Health and Safety Act ("OSHA"), and the Arizona Minimum Wage Act. It is also authorized to resolve disputes referred from the Department of Labor in the area of youth employment.







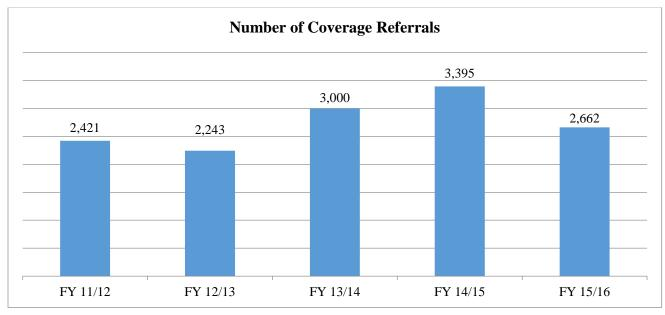


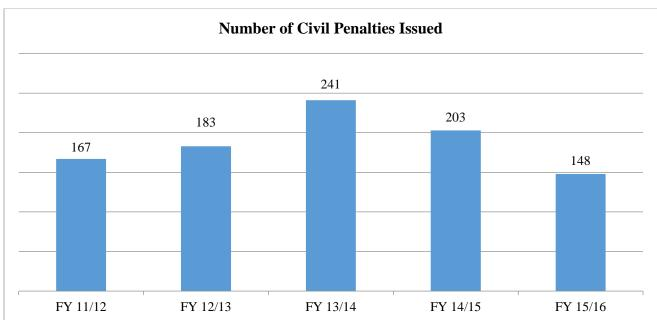
^{*} Includes all requests for investigation under A.R.S. §23-1061(J) for which a carrier response has been requested.

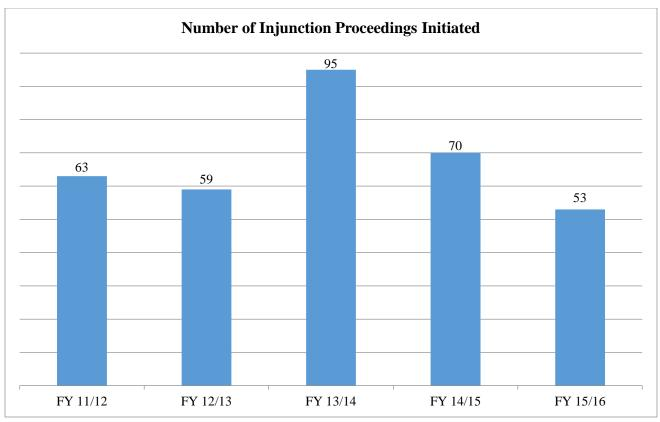
^{**} Information updated from prior Annual Reports.

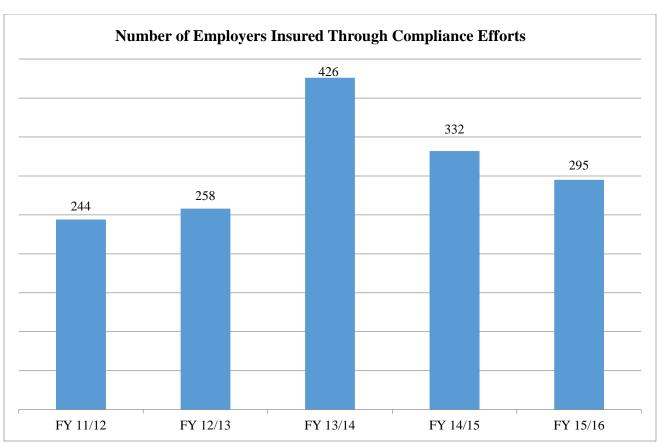
6. Compliance with Workers' Compensation Insurance Laws

The Commission has authority to enforce the law requiring employers to provide workers' compensation insurance to their employees. A variety of sources notify the Commission of employers who may be violating Arizona law by not providing workers' compensation coverage for their employees. Through its Legal Division, the Commission investigates these referrals, educates employers, initiates civil penalties against employers and, as a last resort, pursues enforcement actions in Superior Court that may result in the Superior Court issuing an injunction prohibiting the employer from conducting business unless the employer obtains the appropriate insurance.



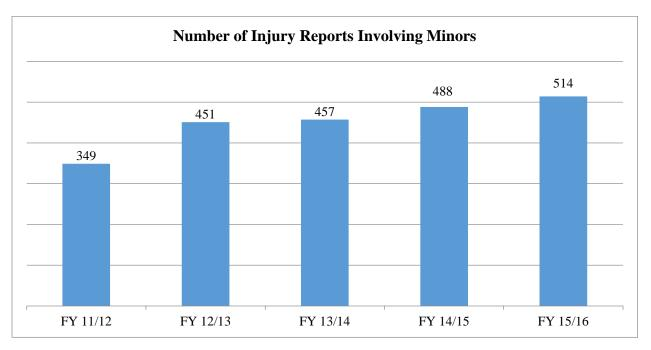


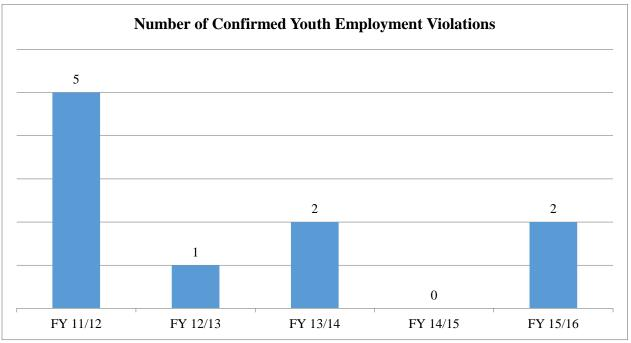




D. YOUTH EMPLOYMENT

Arizona's youth employment laws, which establish the hours a youth can work and prohibit occupations in which they can be employed, are very similar to those on the federal level. The State Labor Department utilizes information gathered from the Commission's Claims Division to review and investigate workers' compensation claims involving minors. It also receives and investigates information from other governmental organizations and complaints filed by the public concerning allegations of youth labor violations.

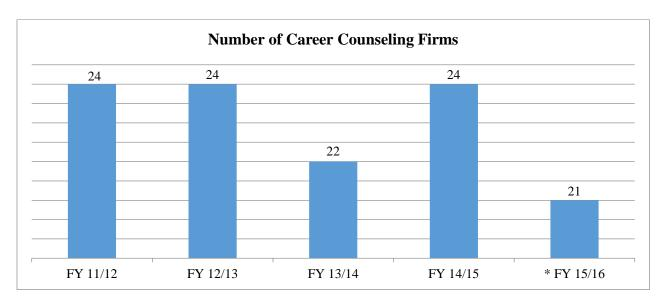


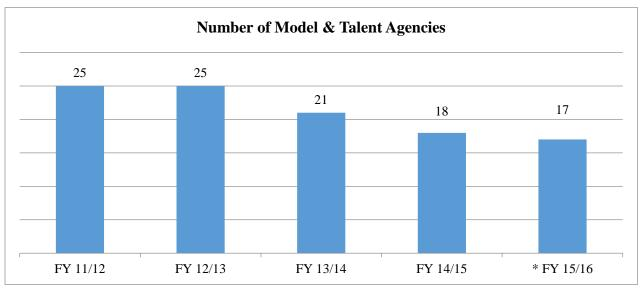


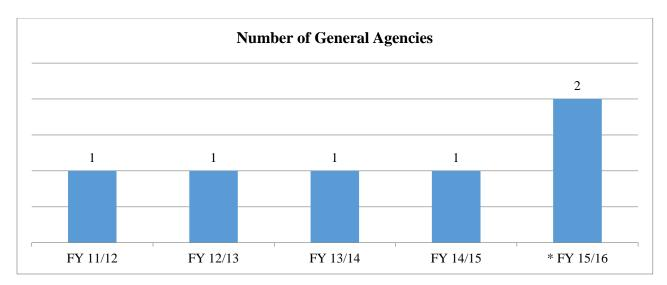
E. LICENSED AND REGULATED AGENCIES

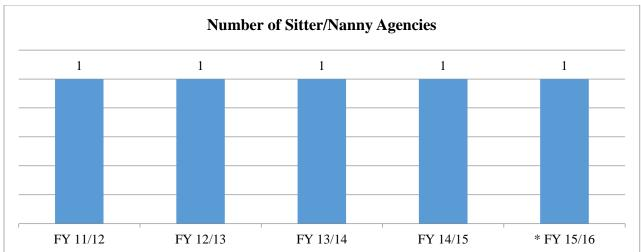
In the past, under Arizona Law, private employment Model & Talent agencies charged fees to applicants who were required to be licensed and regulated by the Labor Department. The Labor Department investigated the background of each firm applying for a license. The Industrial Commission's Employment Advisory Council recommended approval or denial of a license to the Commission. The Commission administratively approved or denied the license.

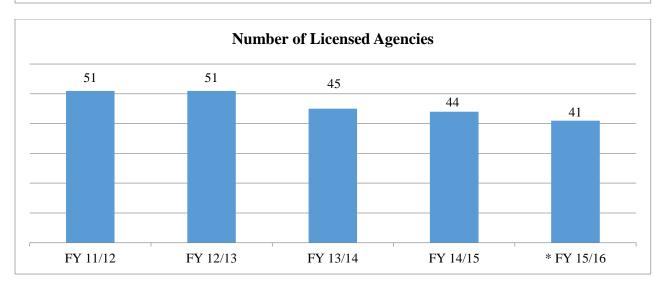
*During early 2016, the Employment and Model & Talent Agency licensing was discontinued through legislative action. The last meeting for the Employment Council was held on February 6, 2016 and no further meetings were scheduled. The legislative action no longer requires a license to operate Employment and Model & Talent Agencies in Arizona.











^{*} Partial year data for FY 15/16.

IV. State of the Commission

The Commission is a self-supporting, non-general fund agency whose operations and other statutorily mandated function is funded through an annual assessment on workers' compensation premiums. The Administrative Fund (established under A.R.S. § 23-1081(A)) provides for the Commission's expenses in carrying out its powers and duties under Title 23, while the Special Fund (established under A.R.S. § 23-1065(A)) provides for other statutorily mandated functions (which is described in Section IV (C) (4) of this Report).

The gradual improvement in Arizona's economy is reflected in the Commission's tax rate decreases and revenue increases. The following provides a brief overview of the operations of the Commission:

A. Appropriated Budget FY 16/17: \$19.9 million

- B. Administrative Fund Assessment Rate and Revenue:
 - Currently set below the 3.0% maximum allowed under A.R.S. § 23-961, the assessment rate for the Administrative Fund is 1.50% for calendar year 2015 and 2016.
 - Historical Perspective of Rates and Revenues:

		Revenue in	% Change from
Calendar Year	Rate	Millions	Prior Year
2016	1.50%	\$17.6	4.14%
2015	1.50%	\$16.9	-14.65%
2014	1.75%	\$19.8	-32.08%
2013	2.75%	\$29.1	+4.97%
2012	3.00%	\$27.7	+14.64%
2011	3.00%	\$24.2	+17.97%
2010	2.65%	\$20.5	-21.06%
2009	3.00%	\$25.9	-14.82%

C. Legislatively Mandated Transfers from Administrative Fund to State General Fund:

• FY 16/17: \$159,600

• FY 15/16: \$0

• FY 14/15: \$0

• FY 13/14: \$0

• FY 12/13: \$0

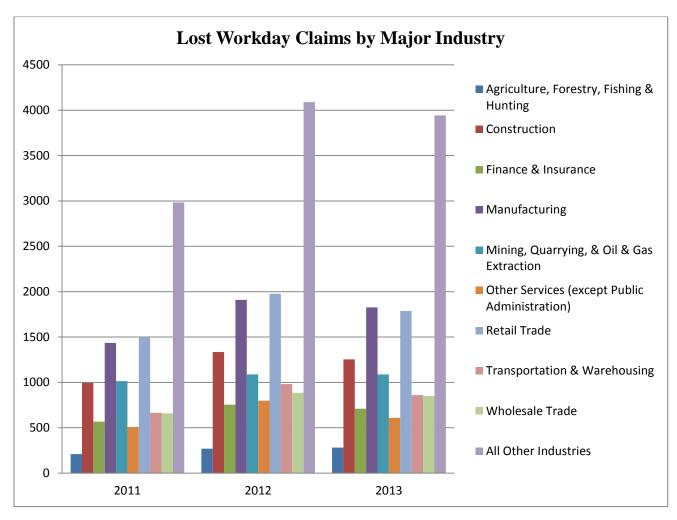
• FY 11/12: \$426,700

• FY 10/11: \$4.3 million

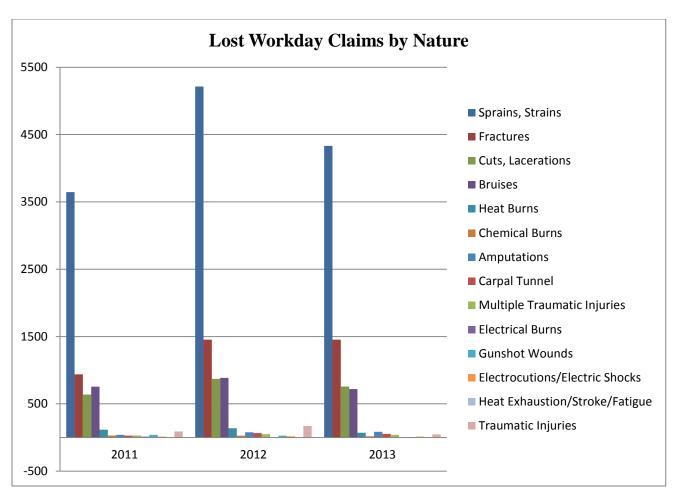
D. Full Time Employees FY 16/17: 215 FTEs, including 34.4 Federally funded FTEs

Appendix A

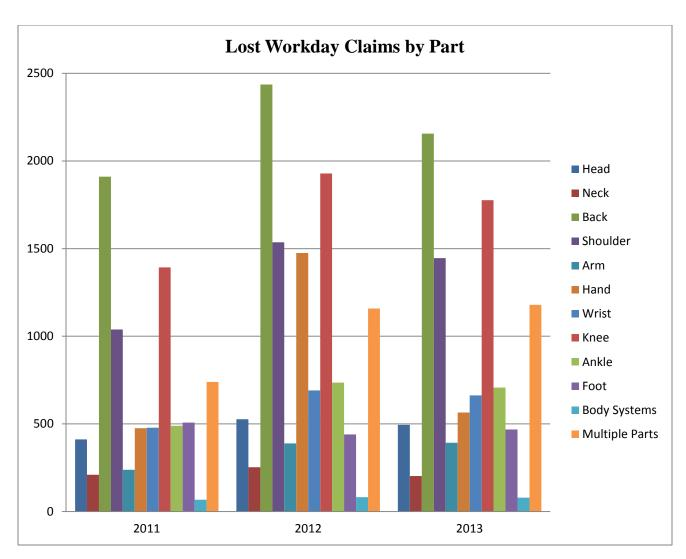
Arizona Occupational Injuries & Illnesses *



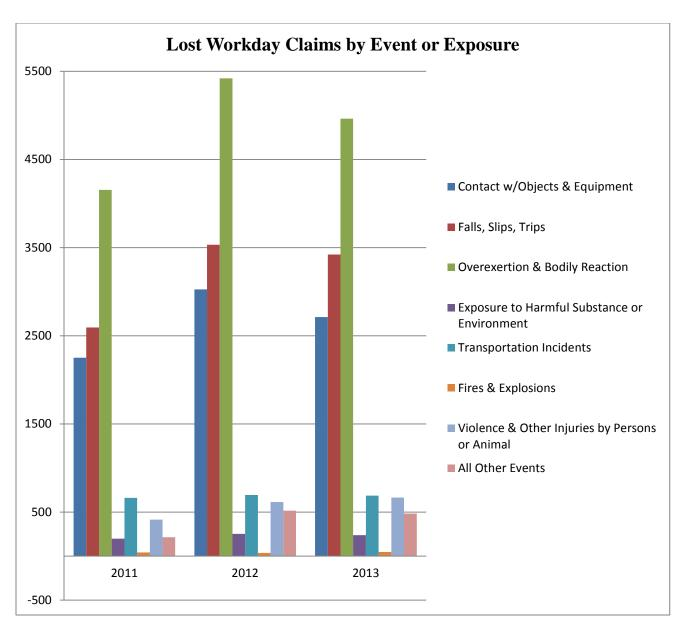
Industry	2011	2012	2013
Agriculture, Forestry, Fishing & Hunting	209	270	283
Construction	994	1,335	1,253
Manufacturing	567	754	711
Retail Trade	1,435	1,909	1,827
Transportation & Warehousing	1,014	1,088	1,088
Wholesale Trade	507	799	610
Health Care & Social Assistance	1,494	1,977	1,788
Accommodation & Food Services	665	982	861
Educational Services	659	885	850
All Other Industries	2,984	4,089	3,943



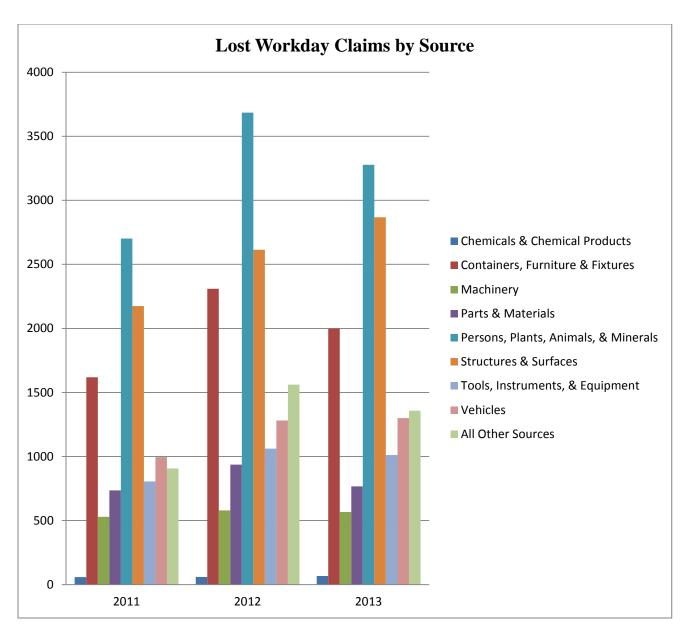
Nature	2011	2012	2013
Sprains, Strains	3,646	5,214	4,333
Fractures	938	1,455	1,453
Cuts, Lacerations	638	871	758
Bruises	756	886	719
Heat Burns	116	137	70
Chemical Burns	30	28	19
Amputations	41	78	85
Carpal Tunnel	29	66	54
Multiple Traumatic Injuries	31	49	40
Electrical Burns	13	2	3
Gunshot Wounds	40	28	7
Electrocutions/Electric Shocks	13	19	13
Heat Exhaustion/Stroke/Fatigue	2	1	3
Traumatic Injuries	90	171	47



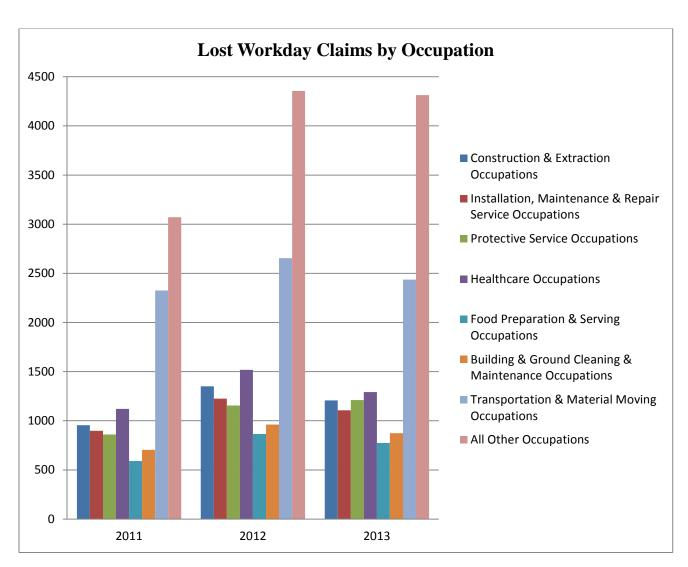
Part	2011	2012	2013
Head	412	527	495
Neck	210	253	203
Back	1,910	2,436	2,156
Shoulder	1,039	1,536	1,446
Arm	238	389	393
Hand	476	1,475	565
Wrist	478	691	663
Knee	1,393	1,928	1,776
Ankle	489	736	707
Foot	508	440	468
Body Systems	68	82	80
Multiple Parts	739	1,158	1,179



Event	2011	2012	2013
Contact w/Objects & Equipment	2,251	3,026	2,712
Falls, Slips, Trips	2,594	3,532	3,421
Overexertion & Bodily Reaction	4,155	5,419	4,963
Exposure to Harmful Substance or Environment	198	252	237
Transportation Incidents	660	693	686
Fires & Explosions	41	37	48
Violence & Other Injuries by Persons or Animal	414	614	664
All Other Events	215	515	483



Source	2011	2012	2013
Chemicals & Chemical Products	59	60	67
Containers, Furniture & Fixtures	1,619	2,309	1,999
Machinery	529	579	567
Parts & Materials	736	937	767
Persons, Plants, Animals, & Minerals	2,702	3,685	3,277
Structures & Surfaces	2,175	2,614	2,868
Tools, Instruments, & Equipment	806	1,062	1,011
Vehicles	995	1,281	1,300
All Other Sources	907	1,561	1,358

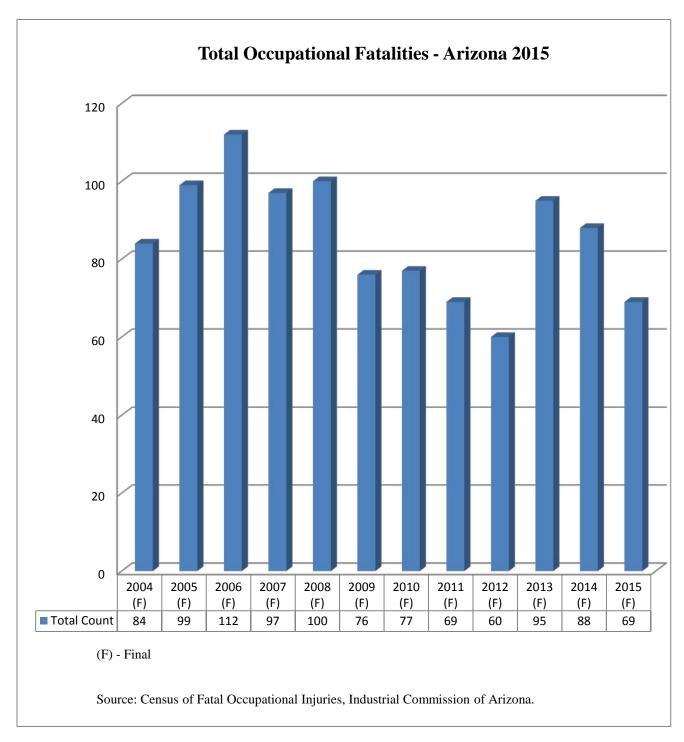


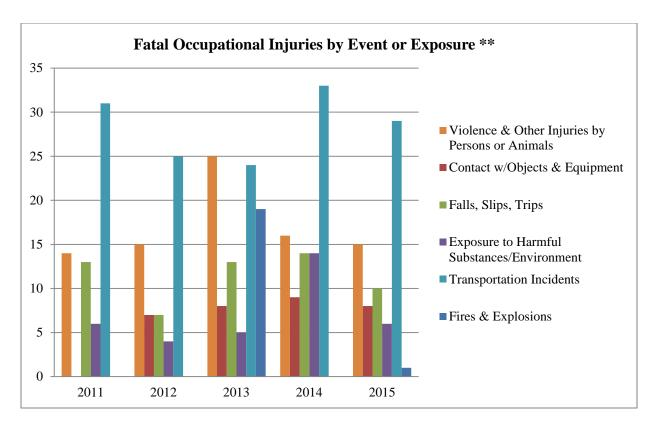
Occupations	2011	2012	2013
Construction & Extraction Occupations	955	1,350	1,207
Installation, Maintenance & Repair Service Occupations	899	1,226	1,107
Protective Service Occupations	861	1,156	1,211
Healthcare Occupations	1,121	1,519	1,292
Food Preparation & Serving Occupations	591	866	775
Building & Ground Cleaning & Maintenance Occupations	704	961	873
Transportation & Material Moving Occupations	2,326	2,654	2,436
All Other Occupations	3,071	4,356	4,313

^{*} Source: Supplemental Data System, Industrial Commission of Arizona.

Appendix B

Bureau of Labor Statistics Census of Fatal Occupational Injuries





	2011	2012	2013	2014	2015
Contact w/Objects & Equipment	-	7	8	9	8
Falls, Slips, Trips	13	7	13	14	10
Exposure to Harmful Substances/Environment	6	4	5	14	6
Transportation Incidents	31	25	24	33	29
Violence & Other Injuries by Persons or Animals	14	15	25	16	15
Fires & Explosions	-	-	19	-	1

^{*} Note: Totals for major categories may include subcategories not shown separately.

CFOI fatal injury counts exclude illness-related deaths unless precipitated by an injury event. Data for all years are final. Totals for major categories may include subcategories not shown separately. Dashes indicate no data reported or data that do not meet publication criteria. NEC means "not elsewhere classified."

^{**} Source: U.S. Department of Labor, Bureau of Labor Statistics, Census of Fatal Occupational Injuries.