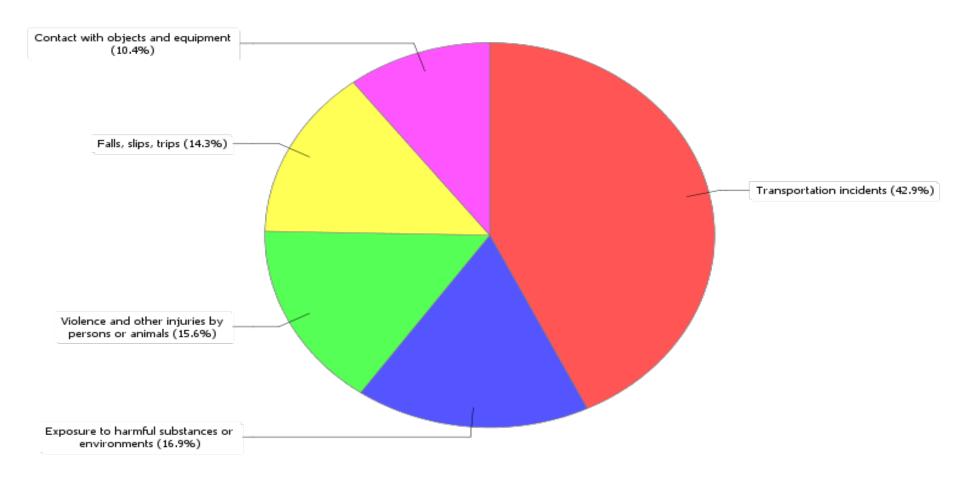
# Workplace fatal injuries by event or exposure, all ownerships, Arizona, 2016 (77 total fatal injuries)

Characteristics	Value
Fires and explosions	-
Transportation incidents	33
Exposure to harmful substances or environments	13
Violence and other injuries by persons or animals	12
Falls, slips, trips	11
Contact with objects and equipment	8
Other not reported	0



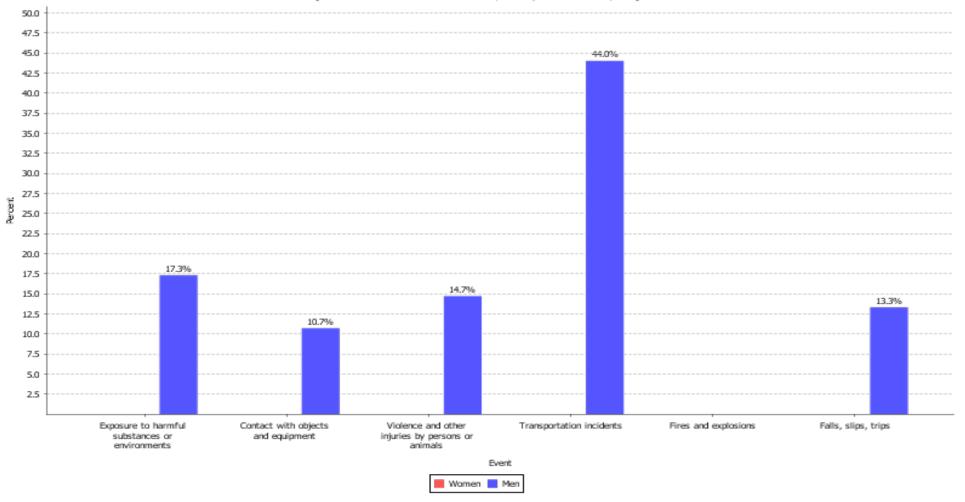
[SOURCE: U.S. Bureau of Labor Statistics, U.S. Department of Labor, 2017]

# Fatal work injuries varied between men and women, all ownerships, Arizona, 2016 (75 men, -- women)

Characteristics	Men	Women
Exposure to harmful substances or environments	13	-
Contact with objects and equipment	8	1
Violence and other injuries by persons or animals	11	-
Transportation incidents	33	-
Fires and explosions	-	-
Falls, slips, trips	10	-

#### Fatal work injuries varied between men and women, all ownerships, Arizona, 2016 (75 men, -- women)

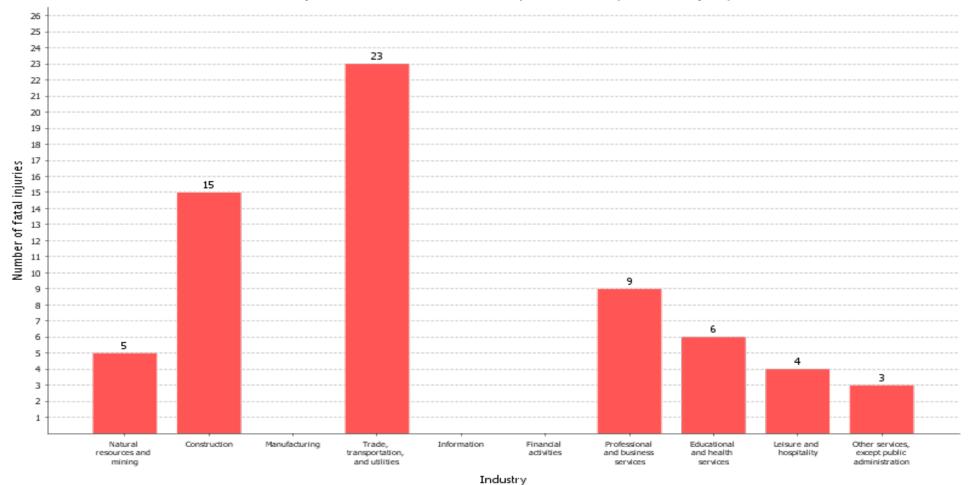
[SOURCE: U.S. Bureau of Labor Statistics, U.S. Department of Labor, 2017]



## Fatal work injuries in selected industries, all ownerships, Arizona, 2016 (77 total fatal injuries)

Characteristics	Value
Natural resources and mining	5
Construction	15
Manufacturing	-
Trade, transportation, and utilities	23
Information	-
Financial activities	-
Professional and business services	9
Educational and health services	6
Leisure and hospitality	4
Other services, except public administration	3

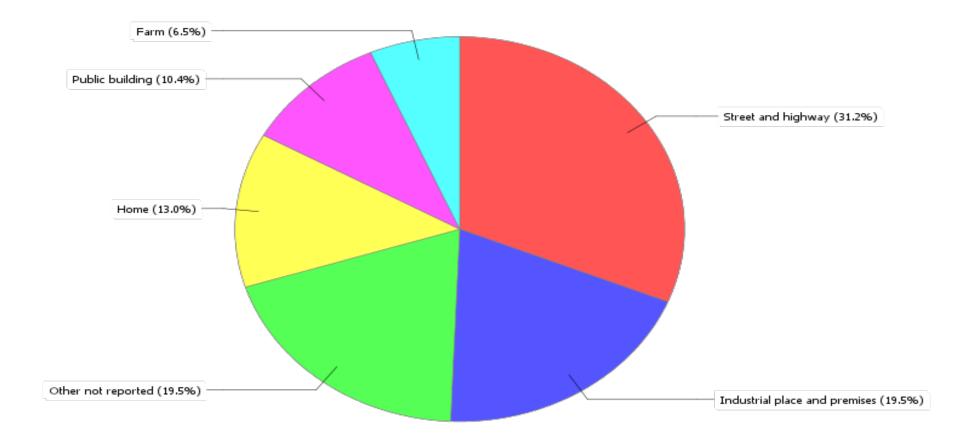
#### Fatal work injuries in selected industries, all ownerships, Arizona, 2016 (77 total fatal injuries)



[SOURCE: U.S. Bureau of Labor Statistics, U.S. Department of Labor, 2017]

# Fatal work injuries by location, all ownerships, Arizona, 2016 (77 total fatal injuries)

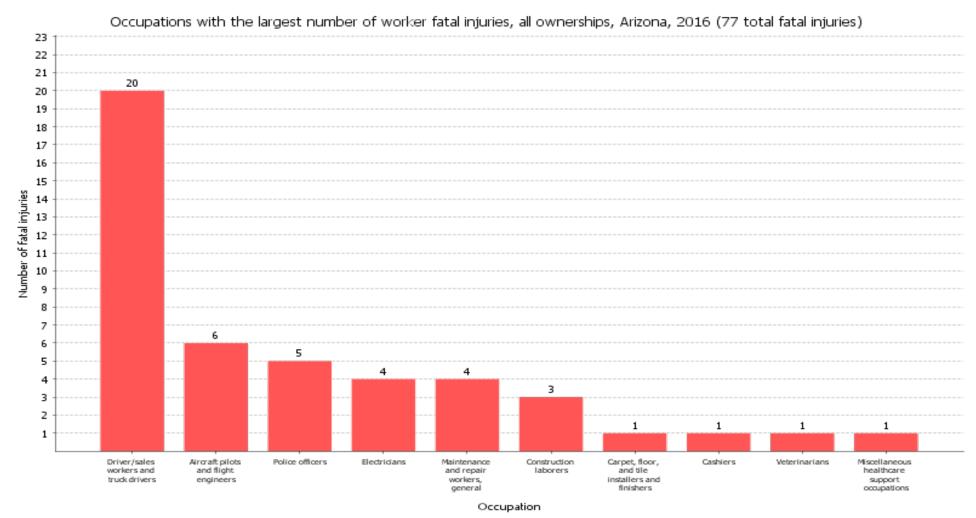
Characteristics	Value
Mine and quarry	-
Place for recreation and sport	-
Residential institution	-
Street and highway	24
Industrial place and premises	15
Other not reported	15
Home	10
Public building	8
Farm	5



[SOURCE: U.S. Bureau of Labor Statistics, U.S. Department of Labor, 2017]

## Occupations with the largest number of worker fatal injuries, all ownerships, Arizona, 2016 (77 total fatal injuries)

Characteristics	Value
Driver/sales workers and truck drivers	20
Aircraft pilots and flight engineers	6
Police officers	5
Electricians	4
Maintenance and repair workers, general	4
Construction laborers	3
Carpet, floor, and tile installers and finishers	1
Cashiers	1
Veterinarians	1
Miscellaneous healthcare support occupations	1



[SOURCE: U.S. Bureau of Labor Statistics, U.S. Department of Labor, 2017]