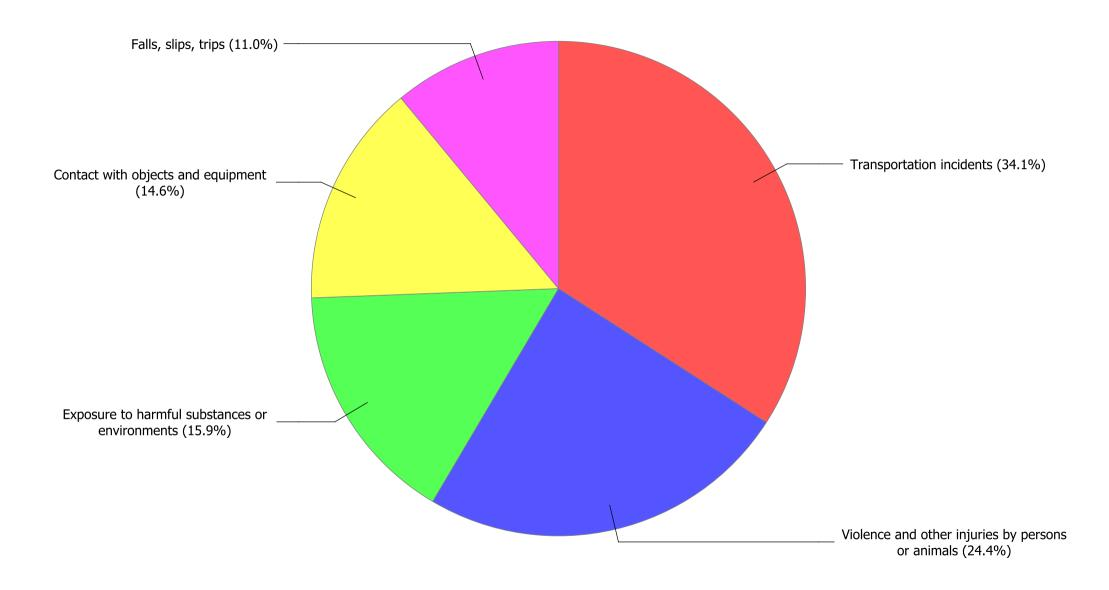
Workplace fatal injuries by event or exposure, all ownerships, Arizona, 2018 (82 total fatal injuries)

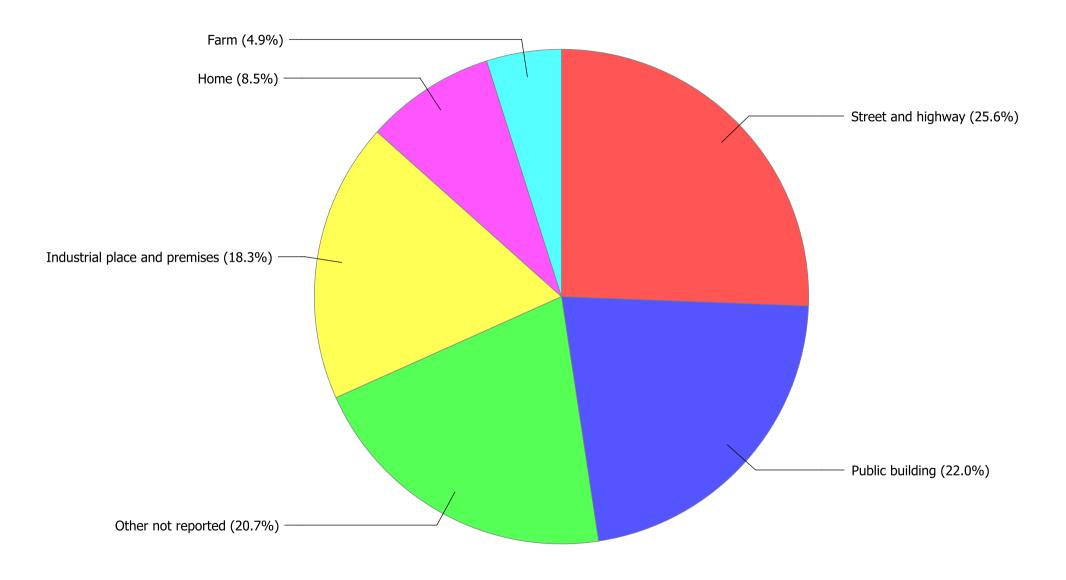
Characteristics	Value
Fires and explosions	-
Transportation incidents	28
Violence and other injuries by persons or animals	20
Exposure to harmful substances or environments	13
Contact with objects and equipment	12
Falls, slips, trips	9
Other not reported	0



[SOURCE: U.S. Bureau of Labor Statistics, U.S. Department of Labor, 2019]

Fatal work injuries by location, all ownerships, Arizona, 2018 (82 total fatal injuries)

Characteristics	Value
Mine and quarry	-
Place for recreation and sport	-
Residential institution	-
Street and highway	21
Public building	18
Other not reported	17
Industrial place and premises	15
Home	7
Farm	4



[SOURCE: U.S. Bureau of Labor Statistics, U.S. Department of Labor, 2019]

Occupations with the largest number of worker fatal injuries, all ownerships, Arizona, 2018 (82 total fatal injuries)

Characteristics	Value
Driver/sales workers and truck drivers	16
Automotive technicians and repairers	4
Construction laborers	4
Police officers	3
Taxi drivers and chauffeurs	3
Retail salespersons	3
First-line supervisors of sales workers	3
Bartenders	1
Industrial truck and tractor operators	1
Barbers, hairdressers, hairstylists and cosmetologists	1

Occupations with the largest number of worker fatal injuries, all ownerships, Arizona, 2018 (82 total fatal injuries) 16

3

Retail

salespersons

3

First-line

supervisors of

sales workers

Bartenders

Industrial truck

and tractor

operators

Barbers, hairdressers,

hairstylists and cosmetologists

18

17

16

15

14

13

Number of fatal injuries

6

4

Driver/sales

workers and

truck drivers

Automotive

technicians and

repairers

Construction

laborers



[SOURCE: U.S. Bureau of Labor Statistics, U.S. Department of Labor, 2019]

Taxi drivers and

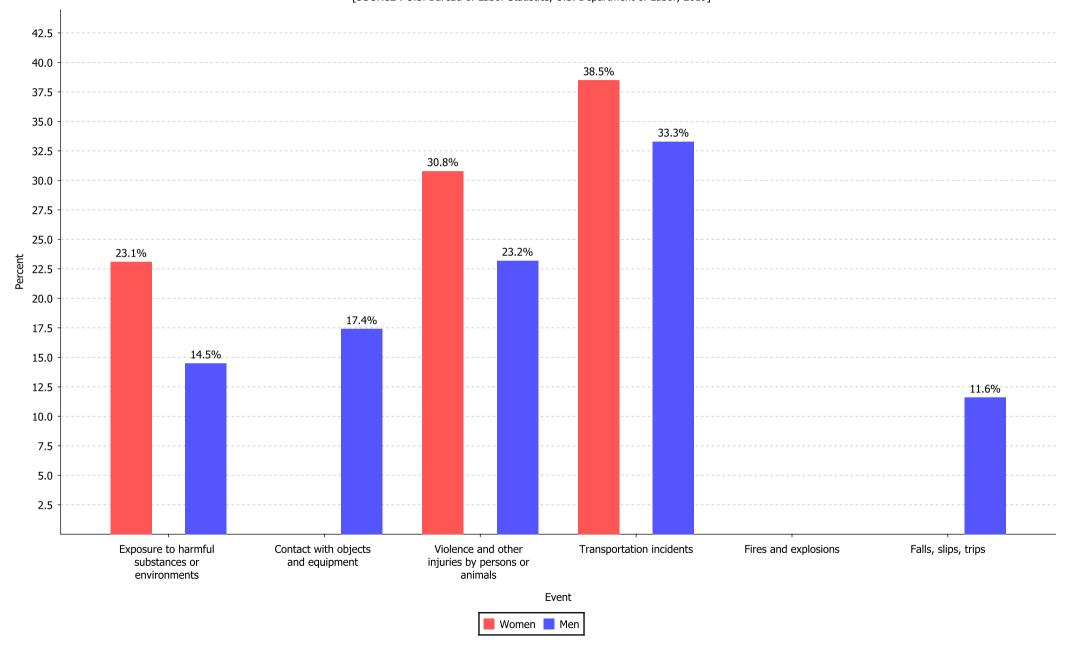
chauffeurs

3

Police officers

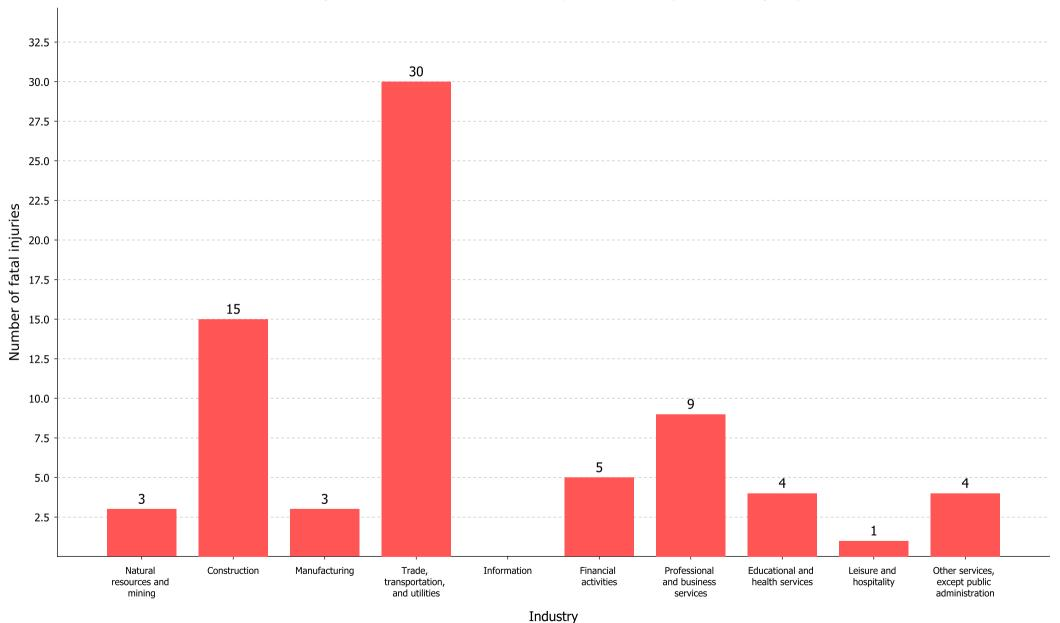
Fatal work injuries varied between men and women, all ownerships, Arizona, 2018 (69 men, 13 women)

Characteristics	Men	Women
Exposure to harmful substances or environments	10	3
Contact with objects and equipment	12	-
Violence and other injuries by persons or animals	16	4
Transportation incidents	23	5
Fires and explosions	-	-
Falls, slips, trips	8	-



Fatal work injuries in selected industries, all ownerships, Arizona, 2018 (82 total fatal injuries)

Characteristics	Value
Natural resources and mining	3
Construction	15
Manufacturing	3
Trade, transportation, and utilities	30
Information	-
Financial activities	5
Professional and business services	9
Educational and health services	4
Leisure and hospitality	1
Other services, except public administration	4



[SOURCE: U.S. Bureau of Labor Statistics, U.S. Department of Labor, 2019]